## EZR 25/2 B





### Short description

Axial duct fan, DN 250, single-phase AC

## Application examples

Machine extraction unit, Showroom, Foreman's office, Workshop, Production site

Article number

0086.0002

### Technical data

Air flow volume	2.200 m³/h
Air volume <sub>nom</sub>	1.610 m³/h (in opt. efficiency)
Pressure p <sub>fs, nom</sub>	160 Pa (in opt. efficiency)
Rotating speed n <sub>nom</sub>	2.930 1/min (in opt. efficiency)
Rotating speed	2.961 1/min
Impeller type	axial
Speed controllable	✓
Reversing capacity	✓
Type of voltage	Alternating current
Rated voltage	230 V
Frequency	50 Hz
Nominal output	195 W (in opt. efficiency)
I <sub>nom</sub>	1 A (in opt. efficiency)
I <sub>max</sub>	1,2 A
Degree of protection	IP 55
Insulation class	F
Pole-changeable	_
Installation position	horizontal / vertical
Material	Sheet steel, galvanised
Colour	Silver
Weight	10,92 kg
Weight including packaging	11,73 kg
Nominal size	250 mm
Width	304 mm
Height	372 mm
Depth	300 mm
Width with packaging	420 mm
Height with packaging	435 mm
Depth with packaging	330 mm





Airstream temperature at nominal current	-20 °C up to 60 °C
Airstream temperature at I <sub>Max</sub>	-20 °C up to 60 °C
Packing unit	1 piece
Range	С
GTIN (EAN)	4012799860020

## Technical data according to ErP in Best Efficiency Point (BEP)

Total efficiency η	47,5 %
Measurement category	D
Efficiency category	total
Efficiency level N	58,4
VSD necessary	No
Year of manufacture	see rating plate
Manufacturer's name / official registration number / manufacturer's	Maico Elektroapparate-Fabrik GmbH / Freiburg registration
place of establishment	court, HRB 601233 / Villingen-Schwenningen
Art. No.	0086.0002
P <sub>BEP</sub> / Air volume <sub>BEP</sub> / P <sub>fs, BEP</sub>	0,191 kW / 1.720 m³/h
n <sub>BEP</sub>	2.930 1/min
Specific ratio	≈1
Information about dismantling and disposal	see mounting instructions
Information about installation, operation and repairs	see mounting instructions
Objects used to measure efficiency which are not described by the	-
measurement category	
Pf, BEP	190 Pa
Sound power levelL <sub>WA5</sub>	78 dB(A)

## Sound power level in octave range

	63 Hz	125 Hz	250 Hz	500 Hz	1 kHz	2 kHz	4 kHz	8 kHz	Total
L <sub>WA2</sub> , S1	-	-	-	-	-	-	-	-	46
(dB(A))									
L <sub>WA2</sub> , S2	_	-	_	-	-	_	-	-	58
(dB(A))									
L <sub>WA2</sub> , S3	-	-	-	-	_	_	_	_	64
(dB(A))									
L <sub>WA2</sub> , S4	_	-	-	-	-	-	-	-	66
(dB(A))									
L <sub>WA2</sub> , S5	36	51	52	62	66	61	56	56	69
(dB(A))									
L <sub>WA5</sub> , S1	_	-	_	-	-	_	-	-	61
(dB(A))									
L <sub>WA5</sub> , S2	-	-	-	-	-	-	-	-	74
(dB(A))									

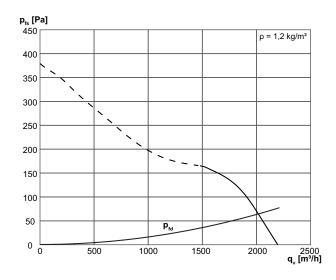
# MAICO

# EZR 25/2 B

	63 Hz	125 Hz	250 Hz	500 Hz	1 kHz	2 kHz	4 kHz	8 kHz	Total
L <sub>WA5</sub> , S3	_	_	_	-	-	-	-	_	80
(dB(A))									
L <sub>WA5</sub> , S4	-	-	-	-	-	-	-	-	82
(dB(A))									
L <sub>WA5</sub> , S5	36	56	65	79	83	75	70	46	85
(dB(A))									
L <sub>WA6</sub> , S1	-	-	-	-	-	-	-	-	63
(dB(A))									
L <sub>WA6</sub> , S2	-	_	_	-	-	-	-	-	76
(dB(A))									
L <sub>WA6</sub> , S3	-	_	-	-	-	-	-	-	82
(dB(A))									
L <sub>WA6</sub> , S4	-	_	_	-	-	-	-	-	84
(dB(A))									
L <sub>WA6</sub> , S5	46	56	68	79	83	79	74	65	86
(dB(A))									

 $L_{WA2}$ = housing sound power level in dB.  $L_{WA5}$ = free inlet sound power level in dB.  $L_{WA6}$ = free outlet sound power level in dB.

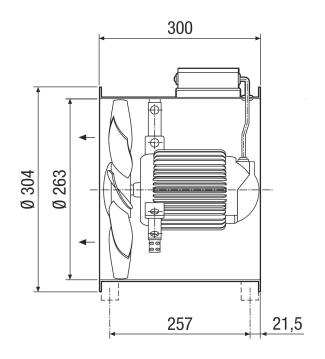
#### Characteristic curve

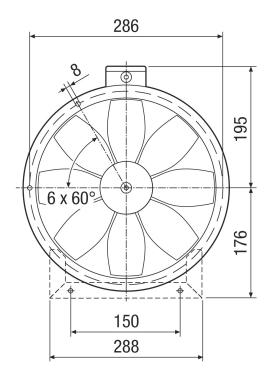


# EZR 25/2 B



## Dimensioned drawing [mm]





Number of flange holes: 6